

A world leader in communications and entertainment

Investor Presentation

July 2010

IMPORTANT NOTICE: Financial statements unaudited and prepared under IFRS Investors are strongly urged to read the important disclaimer at the end of this presentation

Vivendi: Group profile

A world leader in communications and entertainment, ideally positioned to capture growing demand from consumers for mobility, broadband and digital content

> 73 million subscriptions representing 75% of sales in 2009

49,000 employees, premium content and best-in-class networks, and presence in 77 countries. Vivendi offers its customers innovative products and services

Key figures (in EUR millions)	2009	
Revenues:	27,132	
> EBITA:	5,390	
Cash Flow From Operations:	5,237	
Adjusted Net Income:	2,585	
Cash dividend paid on May 11, 2010:	1,721	(€1.40 per share)

Market capitalization: €21.1bn (\$25.6bn) *



Vivendi today: Fully controlled leadership positions





* Based on shares outstanding

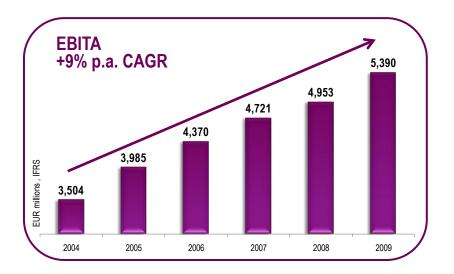
Vivendi is ideally positioned to capture growing demand from consumers for mobility, broadband and digital content

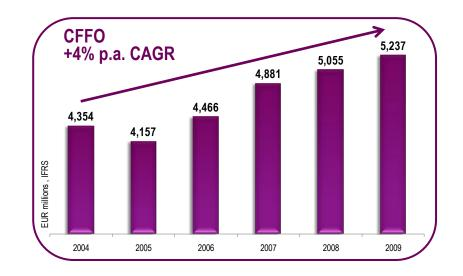
- New technologies enable consumers, wherever they are, to access a multitude of interactive services and the Internet
- Vivendi is a major player in this new digital era:
 - Creating content
 - Producing products and channels
 - > Developing service platforms
 - > Distributing these products and services to tens of millions of subscribers

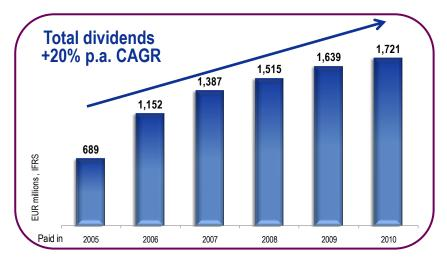


Another year of record results in 2009, leading to

a record dividend distribution of €1.7bn in cash (€1.40 per share)









Vivendi enjoys a strong financial position

- €5.7bn of undrawn credit lines at Vivendi SA at end March 2010
- No significant debt reimbursement before 2012
- Committed to BBB rating*, and remaining unchanged after FY2009 earnings release including €550m class action provision
- Controlled financing costs



Vivendi will continue to allocate capital to maximize shareholder returns

- Continued investments in content and networks to leverage Vivendi's leading communications and entertainment assets
- Deliver dividends to shareholders with a distribution rate of at least 50% of Adjusted Net Income
- Buy out minority interests in France-based entities at the right price when opportunities arise
- Seize external growth opportunities with a focus on fast-growing regions / businesses, assessed under a selective, rigorous and financially disciplined process:
 - > Focus on core skills: media and telecom subscription-based business-models
 - Profitable assets with strong growth prospects
 - > ROCE expected to exceed local risk adjusted WACC within 3 to 5 years
 - > EPS expected to be accretive in the short term



Vivendi's innovations has driven commercial performance

Major initiatives in 2009...

- Launch of iPhone to SFR customers, accelerating mobile internet penetration
- Launch by SFR of convergent offers to SME
- Launch by UMG of VEVO, a premium music video service, achieving immediately #1 position in the US
- Exclusive launch of m-banking services by Maroc Telecom
- Launch of new services by Canal+ Group to increase ARPU and customer loyalty (+Le Cube, Canal+ on demand, Foot+, iPhone application, agreements with Microsoft on Xbox 360...)
- Development of downloadable content and value added services by Activision Blizzard to benefit from the high margin growth opportunities of the digital/online sector

... Leading to solid subscription activity over the last 18 months:

- SFR #1 in mobile postpaid net adds in 2009 and Q1 2010
- SFR grew its broadband net adds market share above 33% in 2009 and Q1 2010
- Maroc Telecom Group added 2.8m customers both in Morocco and in its African subsidiaries in Q1 2010
- Canal+ France's portfolio increased by 315k subscribers yoy in Q1 2010
- Approximately 11.5m World of Warcraft subscribers worldwide
- GVT's number of lines in service increased by 49% yoy to 3.1m as of March 31, 2010





2010 is off to a good start

- Very strong first quarter earnings in line with full year 2010 guidance
- 14% EBITA increase in Q1 2010 in challenging economic environment thanks to:
 - Activision Blizzard: Outstanding growth benefiting from tremendous product success
 - SFR: Growth in postpaid mobile and broadband customer bases offsetting impact from regulators
 - GVT: Very positive contribution to Vivendi earnings and record increase in Adjusted EBITDA*



U.S. Supreme Court's recent decision provides huge breakthrough for favorable outcome to Class action lawsuit

- On January 29, 2010, a jury decided against Vivendi, but cleared its former executives. Vivendi was found to have acted recklessly between October 2000 and August 2002. Based on ad-hoc experts, we have accrued a €550m provision in our 2009 accounts
- On June 24, 2010, the U.S. Supreme Court ruled that shareholders cannot plead for compensation under American law for transactions not on an American exchange
- As a consequence of this decision, more than 2/3 of plaintiffs' requested damages have become groundless in Vivendi's case



Class action: A long process

Next steps:

- > Entry of verdict by the judge, to be challenged by Vivendi
- > Appointment of an agent to run claims and damages process
 - The amount of the potential damages is uncertain and will not be known for at least 12 to 18 months
- > Full judgment entered by the judge
- > Appeal by Vivendi with many grounds to support Vivendi's view, in particular:
 - Individuals exonerated but Vivendi held liable for misrepresentation
 - Court's decision regarding its jurisdiction
 - Plaintiffs' erroneous method of proving and calculating damages
 - Numerous incorrect rulings made during the course of the trial
- Vivendi remains confident it will fully prevail in Court of Appeals



Our objectives for 2010

- We have planned 2010 with a reasonably conservative stance, due in part to the continued uncertainties relating to the broader macroeconomic environment and consumer demand, as well as growing regulatory pressure
- In 2010, we remain committed to building growth for the future in a disciplined way:
 - > We will continue to invest in marketing and products to attract customers and gain market share
 - > We will continue to invest in content and networks to enhance our commercial offers
 - > We will continue to explore opportunities in fast growing regions / businesses



Outlook for 2010

VIV

Investor Presentation – July 2010

13

Confirmed 2010 guidance*: Slight increase in EBITA and high dividend maintained

Double digit EBITA margin ✓ Confirmed Image: Step: Mobile: Slight decrease in EBITDA Broadband & Fixed: Increase in EBITDA (vs slight increase) ✓ Confirmed Image: Step: Moderate growth in revenues in Dirhams Profitability to be maintained at high levels ✓ Confirmed Image: Slight increase in EBITDA ✓ Confirmed	ACTIVISION BIZZARD	EBITA above €620m (vs above €600m)	7	Slightly upgraded
SFR Broadband & Fixed: Increase in EBITDA (vs slight increase) Image: Slightly upgrade Marcor Moderate growth in revenues in Dirhams Profitability to be maintained at high levels Confirmed Revenues** up 29% (vs +26%) Adjusted EBITDA** up 35% (vs +30%) Upgraded	UNIVERSAL UNIVERSAL MUSIC GROUP	Double digit EBITA margin	✓	Confirmed
Telecom Profitability to be maintained at high levels Image: Profitability to be maintained at high levels Image: Confirmed confirmed Image: Profitability to be maintained at high levels Image: Confirmed confirmed Image: Profitability to be maintained at high levels Image: Profitability to be maintained at high levels Image: Profitability to be maintained at high levels Image: Profitability to be maintained at high levels Image: Profitability to be maintained at high levels Image: Profitability to be maintained at high levels Image: Profitability to be maintained at high levels Image: Profitability to be maintained at high levels Image: Profitability to be maintained at high levels Image: Profitability to be maintained at high levels Image: Profitability to be maintained at high levels Image: Profitability to be maintained at high levels Image: Profitability to be maintained at high levels Image: Profitability to be maintained at high levels Image: Profitability to be maintained at high levels Image: Profitability to be maintained at high levels Image: Profitability to be maintained at high levels Image: Profitability to be maintained at high levels Image: Profitability to be maintained at high levels Image: Profitability to be maintained at high levels Image: Profitability to be maintained at high levels Image: Profitability to be maintaine	SFR	6	✓ 7	Confirmed Slightly upgraded
Adjusted EBITDA** up 35% (vs +30%)	Maroc Telecom	5	~	Confirmed
CANALI Slight increase in EBITA Confirmed 	GVT		7	Upgraded
GROUPE	CANAL+	Slight increase in EBITA	\checkmark	Confirmed

* Guidance confirmation and upgrade for Vivendi and its businesses as of May 11, 2010

** In local Brazilian accounting standards and local currency. Please refer to slide 28 for definition of Adjusted EBITDA

vivendi

A world leader

in communications and entertainment

#1	Video Games	Worldwide
#1	Music	Worldwide
#1	Alternative Telecoms	France
#1	Telecoms	Morocco
#1	Alternative Telecoms	Brazil
#1	Pay-TV	France

Management compensation is aligned with shareholders' interests

Incentive for Management based on financial and share price performances

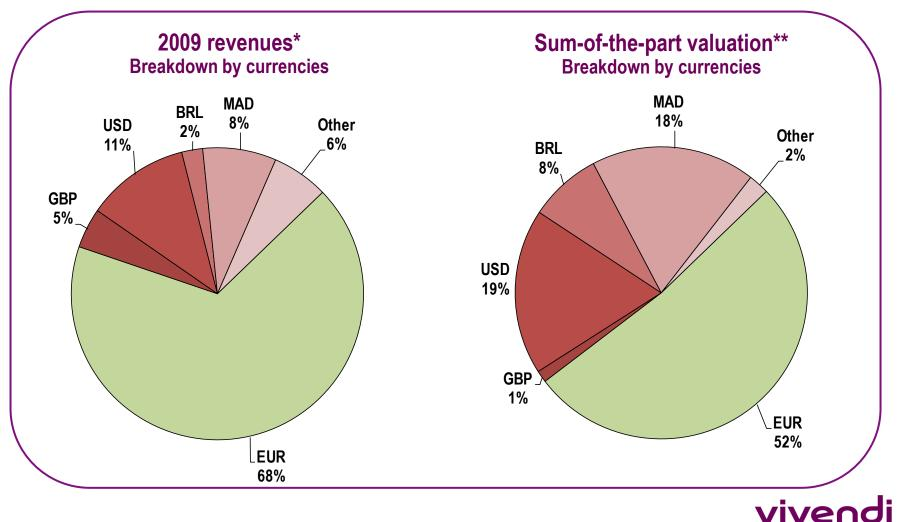
- Variable compensation based on financial targets (Adjusted net income, Cash flow from operations, ROCE) and achievement of strategic priority objectives defined by the Supervisory Board
- Vesting of long term incentives (stock-options and performance shares) subject to the satisfaction of performance conditions (including ANI and CFFO) and performance of Vivendi's share price compared with three trading indices (DJ Stoxx Europe Media, DJ Stoxx Europe Telecom and CAC40)
- Management and Supervisory Board members are shareholders
 - Supervisory Board members* required to own a number of shares equivalent to one year of directors' fees
 - Management Board members required to acquire within 5 years and own an investment in Vivendi shares equivalent to 3 years of gross compensation for the Chairman of the Management Board and 2 years of gross compensation for Management Board members
 - As of December 2009, Management Board members held 639,001 shares in aggregate **



* As of December 31, 2009, Jean-René Fourtou, Chairman of the Supervisory Board, held 698,459 shares (including 128,622 in beneficial ownership)

** As of December 31, 2009, Jean-Bernard Lévy, Chairman of the Management Board, and his family held 250,559 shares.

Vivendi's subscriptions model offers resilience in Europe (73% of sales), combined with non-Euro exposure for 48% of valuation



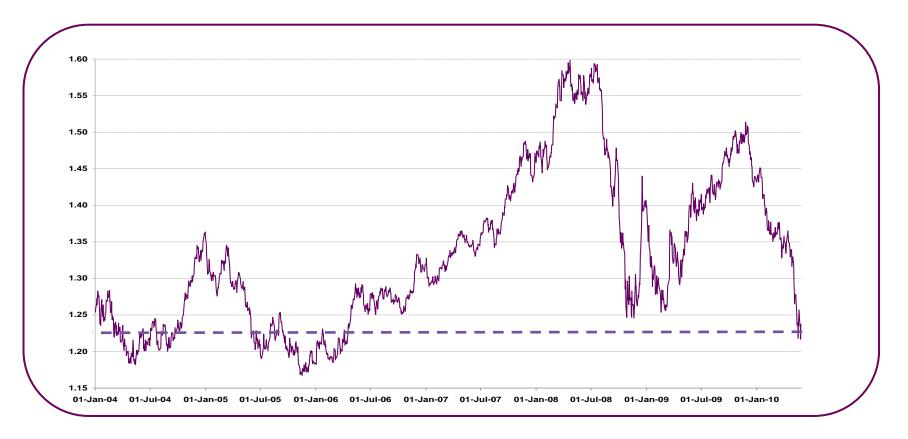
Investor Presentation – July 2010

16

* Proforma : assuming GVT had been consolidated as of January 1, 2009

** Consensus's estimates

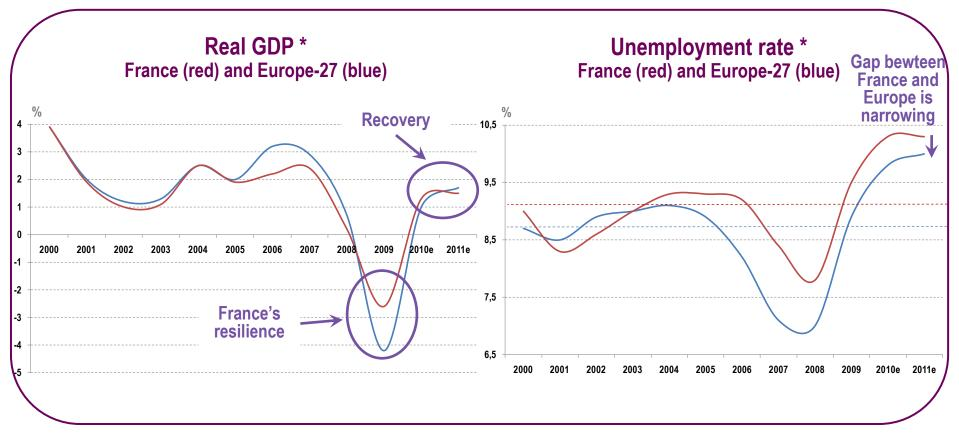
USD/EUR exchange rate current evolution is favorable to Vivendi given its US exposure



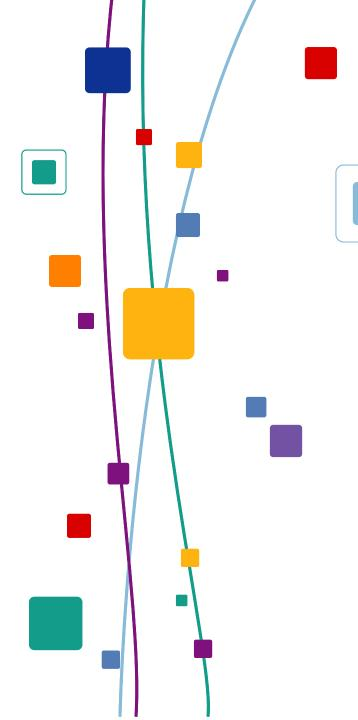
USD/EUR exchange rate has evolved in a 1.20 – 1.55 range since early 2004 and returned to 2006 and H2 2008 levels



Greece (2% of European GDP) does not jeopardize economic recovery in Europe and unemployment is stabilizing slightly above long term average: France confirms its resilience among European countries









Q1 2010 earnings

Very strong Q1 2010 results

Revenues:	€ 6,924 m	+ 6.0 %
EBITA:	€ 1,590 m	+ 14.1 %
Adjusted Net Income:	€ 736 m	+ 13.4 %
Net Income group share:	€ 598 m	+ 21.3 %
Net debt*:	€ 9.5 bn	as of March 31, 2010
	I	



* As reported, including commitment to purchase the outstanding 13% of GVT not yet owned by Vivendi as of March 31, 2010

Significant EBITA increase

In euro millions - IFRS	Q1 2010	Q1 2009	Change	Change at constant currency
Activision Blizzard	377	178	x 2.1	x 2.2
Universal Music Group	68	110	- 38.2%	- 37.7%
SFR	634	610	+ 3.9%	+ 3.9%
Maroc Telecom Group	284	286	- 0.7%	+ 0.6%
GVT	43	-		
Canal+ Group	230	254	- 9.4%	- 9.9%
Holding & Corporate / Others	(46)	(45)		
Total Vivendi	1,590	1,393	+ 14.1%	+ 14.7%

Including the consolidation of Sotelma at Maroc Telecom Group since August 1, 2009 and of GVT since November 13, 2009

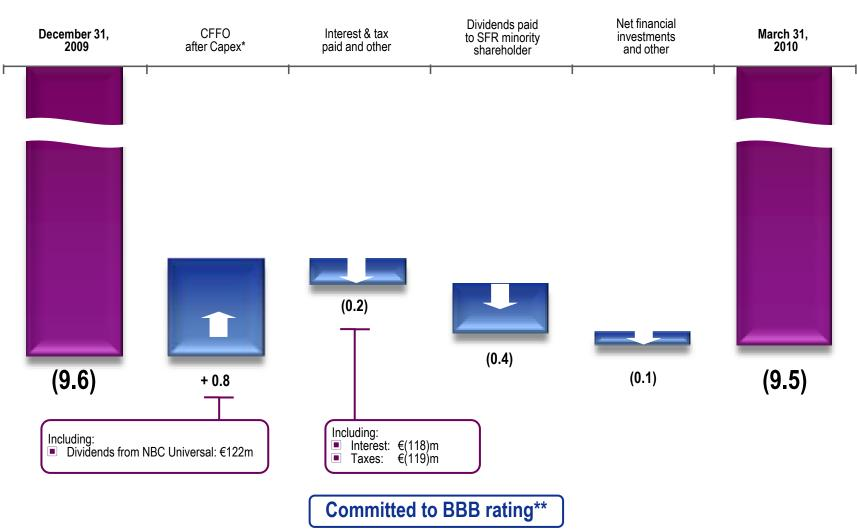


Adjusted Net Income

In euro millions - IFRS	Q1 2010	Q1 2009	Change	%	
Revenues	6,924	6,530	+ 394	+ 6.0%	Impact of Olympic Games at NBC Universal
EBITA	1,590	1,393	+ 197	+ 14.1%	
Income from equity affiliates	15	26	- 11		Impact of GVT acquisition
Interest	(118)	(108)	- 10		Incl. reduced benefit from
Income from investments	-	1	- 1		utilization of Neuf Cegetel's tax losses by SFR attributable to minority shareholder (€9m
Provision for income taxes	(298)	(185)	- 113		to minority snareholder (€9m in 2010 vs. €80m in 2009)
Non-controlling interests	(453)	(478)	+ 25		Incl. impact of utilization of
Adjusted Net Income	736	649	+ 87	+ 13.4%	Neuf Cegetel's tax losses by SFR attributable to minority
					shareholder partially offset by increase in Activision Blizzard's non-controlling interests
					vivendi Investor Presentation – July 2010

Financial net debt evolution*

In euro billions- IFRS





**

Refer to definition in glossary on page 30 Standard & Poor's / Fitch Rating: BBB stable; and Moody's: Baa2 stable .



IFRS Revenues: €945m, +33.4% at constant currency

- Better than expected results due to strong global demand for *Call of* Duty and World of Warcraft
- *Call of Duty* #1 third-party franchise in the quarter and *Call of Duty:* Modern Warfare 2 #1 best-selling third-party video game of all time*
- Changes in deferred net revenues more than doubled due to the success, in 2009, of games with an online component

IFRS EBITA: €377m, x2.2 at constant currency IFRS EBITA margin of 39.9%

Benefit from increased deferred revenues and related cost of sales

FY 2010 outlook raised on April 15, 2010

US non-GAAP EPS (diluted): from \$0.70 to \$0.72**

In euro millions IFRS	Q1 2010	Q1 2009	Change	Constant currency
Revenues	945	731	+ 29.3%	+ 33.4%
EBITA	377	178	x 2.1	x 2.2

Major business initiatives

- Call of Duty: Modern Warfare 2 Stimulus Package, launched at the end of March 2010. shattered Xbox LIVE records with more than 1m packages downloaded in first 24 hours
- Announced 10-year alliance with Bungie, one of the premier studios in the industry
- StarCraft II: Wings of Liberty launch on July 27. 2010
- Activision Blizzard paid ~\$188m dividends on April 2, 2010 and bought \$92m*** of its own shares in Q1 2010



According to The NPD Group, Charttrack, GfK, in the U.S. and Europe Please refer to page 31 for definitions and disclaimer. Information as of May 6, 2010 and has not been updated. Please refer to Activision Blizzard's 1Q 2010 earnings presentation materials of May 6, 2010

Pertaining to the \$1bn stock repurchase program authorized by the Board of Directors and announced on February 10, 2010.



Revenues: €889m, -12.6% at constant currency

- Recorded music declined, particularly in Europe and Asia
 - Fewer major releases (U2 in 2009)
 - Reduced demand for physical product
- Strong download growth absorbed by weakness in ringtones
- License income down due to several non-recurring items in 2009
- Publishing down due to decline in recorded music and timing of certain receipts

EBITA: €68m, -37.7% at constant currency EBITA margin of 7.6% and 9.4% excl. restructuring

- Lower revenues
- Partly offset by continued cost management efforts

In euro millions - IFRS	Q1 2010	Q1 2009	Change	Constant currency
Revenues	889	1,026	- 13.4%	- 12.6%
EBITA	68	110	- 38.2%	- 37.7%
o/w restructuring costs	(16)	(23)		

Major successes

- New breakthrough artists: Taio Cruz, Stromae, Justin Bieber, Owl City and Cheryl Cole
- VEVO is the largest music service online and #5* among entertainment sites overall in the US with 43m unique viewers and 444m page views in April
- New merchandising deals with Rihanna, Mariah Carey, Alicia Keys, Whitney Houston, Susan Boyle among others





Mobile services revenues: +4.3% excl. regulatory impacts*

- Continued growth in customer base: #1** in postpaid net adds in Q1 with 225k new mobile subscribers
- Data revenues (+19.5%) representing 26.5% (+4.6pts) of service revenues

Mobile EBITDA: €834m, +0.8%

- Continuing commercial investments (227k iPhones) and strict control of non-variable opex
- Mobile/SMS termination rate impact* of -€37m

Broadband & Fixed revenues: +5.0%

SFR recovered #2 position** on French broadband market with 4.6m

- customers, due to strong organic growth
- #1** in broadband net adds in Q1 with148k new subscribers
- Broadband revenues up 14.6% to €471m

Broadband & Fixed EBITDA: €151m, +13.5%

Growth driven by broadband

In euro millions - IFRS	Q1 2010	Q1 2009	Change
Revenues	3,085	3,028	+ 1.9%
Mobile	2,185	2,181	+ 0.2%
Broadband Internet & Fixed	981	934	+ 5.0%
Intercos	(81)	(87)	
EBITDA	985	960	+ 2.6%
Mobile	834	827	+ 0.8%
Broadband Internet & Fixed	151	133	+ 13.5%
EBITA	634	610	+ 3.9%



Maintain commercial dynamism despite a more challenging competitive environment



* Mobile termination rate (MTR) down 31% since July 2009 and SMS termination rate down 33% since February 2010

** Company's estimates



Revenues: €660m, +4.4% at constant currency

- Continued growth in mobile in Morocco
 - Increased customer base with significant decrease in prepaid churn rate due to loyalty program
 - Stabilized ARPU
- Consolidation of Sotelma*
- Increase in total revenues from other African subsidiaries primarily driven by strong mobile commercial performance

EBITA: €284m, +0.6% at constant currency EBITA margin of 43%

- Impact of investment in marketing and communication in Morocco
- Significant increase in margin for African subsidiaries overall

In euro millions - IFRS	Q1 2010	Q1 2009	Change	Constan currenc
Revenues	660	640	+ 3.1%	+ 4.4%
Mobile	491	456	+ 7.7%	+ 9.0%
Fixed and Internet	238	251	- 5.2%	- 4.3%
Intercos	(69)	(67)		
EBITDA	380	378	+ 0.5%	+ 1.6%
EBITA	284	286	- 0.7%	+ 0.6%
Mobile	222	207	+ 7.2%	+ 8.5%
Fixed and Internet	62	79	- 21.5%	- 20.1%

Customer base as of March 31, 2010, +14% yoy

- Mobile: 20.3m
- Internet Mobile 3G: 265k in Morocco
- Fixed and Internet: 2.1m





Net Revenues: BRL513m*, +36.5% (+70% in EUR)

- 301k net adds in lines in services (LIS), +59.9% yoy
- Broadband subscribers reached 747k, 45% with speed of 10 Mbps and higher, compared with 9% in Q1 2009
- Broadband service revenues up 65.9%

Adjusted EBITDA**: BRL207m*, +46.8% (+83% in EUR) EBITDA** margin of 40.3%, +2.8pts

- Increase in Next Generation Services revenues
- Optimization of backbone and IP costs
- Decrease in sales & marketing expenses as a percentage of net revenues

Fully consolidated since November 13, 2009 IFRS Revenues: €214m IFRS EBITA: €43m

In BRL millions*	Q1 2010	Q1 2009	Change
Net revenues	513	376	+ 36.5%
Gross income	344	250	+ 37.9%
Adjusted EBITDA**	207	141	+ 46.8%
Adjusted EBITDA** – D&A	105	60	+ 74.9%

Expansion of coverage

- In Q1 2010, expanded coverage in Northeast region, with operations in three additional cities outside region II : Fortaleza, João Pessoa, Campina Grande
- As a result of Vivendi backing, additional BRL205m in Capex for FY 2010 in order to cover cities not included in initial expansion plan and accelerate 2010-2012 growth



* In local Brazilian accounting standards

** Adjusted EBITDA is computed as net income (loss) for the period excluding income and social contribution taxes, financial income and expenses, depreciation, amortization, results of sale and transfer of fixed assets / extraordinary items and stock option expense



Revenues: €1,145m, +2.3%

- Portfolio growth at Canal+ France: +315k net adds year-on-year
 - > Increase in gross adds and lower churn in Metropolitan France
 - Excellent commercial performance of CanalOverseas
- Continued development in Poland in a tough competitive environment
- Negative timing impacts on international sales at StudioCanal

EBITA: €230m, -9.4% EBITA margin of 20.1%


- Unfavorable Ligue 1 schedule : 1 more match day in Q1 2010 compared to Q1 2009
- Impact of increased customer acquisition costs enabling portfolio growth in Metropolitan France
- Continued international development: successful launch of new pay TV offer K+ in Vietnam

In euro millions - IFRS	Q1 2010	Q1 2009	Change	Constant currency
Revenues	1,145	1,119	+ 2.3%	+ 1.7%
EBITA	230	254	- 9.4%	- 9.9%

Major business initiatives

- Digitization of Canal+ customer base: 95% as of March 31, 2010
- Canal+ Group and Ladbrokes plc to launch an online betting joint-venture





Adjusted earnings before interest and income taxes (EBITA): EBIT (defined as the difference between charges and income that do not result from financial activities, equity affiliates, discontinued operations and tax) before the amortization of intangible assets acquired through business combinations and the impairment losses of intangible assets acquired through business combinations.

Adjusted earnings before interest, income taxes and amortization (EBITDA): As defined by Vivendi, EBITDA corresponds to EBITA as presented in the Consolidated Statement of Earnings, before depreciation and amortization of tangible and intangible assets, restructuring charges, gains/(losses) on the sale of tangible and intangible assets and other non-recurring items.

Adjusted net income includes the following items: EBITA, income from equity affiliates, interest, income from investments, as well as taxes and non-controlling interests related to these items. It does not include the following items: impairment losses of intangible assets acquired through business combinations, the amortization of intangibles assets acquired through business combinations, other financial charges and income, earnings from discontinued operations, provision for income taxes and adjustments relating to non-controlling interests, as well as non-recurring tax items (notably the change in deferred tax assets relating to the Consolidated Global Profit Tax System, the reversal of tax liabilities relating to risks extinguished over the period and the deferred tax reversal related to taxes losses at SFR/Neuf Cegetel and GVT level).

Cash flow from operations (CFFO): Net cash provided by operating activities after capital expenditures net, dividends received from equity affiliates and unconsolidated companies and before income taxes paid.

Capital expenditures net (Capex, net): Capital expenditures, net of proceeds from property, plant and equipment and intangible assets.

Financial net debt: As of December 31, 2009, Vivendi changed the definition of Financial Net Debt to include certain cash management financial assets the characteristics of which do not strictly comply with the definition of cash equivalents as defined by the Recommendation of the AMF and IAS 7. In particular, such financial assets may have a maturity of up to 12 months. Considering that no investment was made in such financial assets prior to 2009, the retroactive application of this change of presentation would have no impact on Financial Net Debt for the relevant periods. Financial Net Debt is calculated as the sum of long-term and short-term borrowings and other long-term and short-term financial liabilities as reported on the Consolidated Statement of Financial Position, less cash and cash equivalents as reported on the Consolidated Statement of Financial instruments in assets and cash deposits backing borrowings (included in the Consolidated Statement of Financial assets") as well as certain cash management financial assets.

The percentage of change are compared with the same period of the previous accounting year, except particular mention.



Activision Blizzard – stand alone - definitions

US Non-GAAP Financial Measures

Activision Blizzard provides net revenues, net income (loss), earnings (loss) per share and operating margin data and guidance both including (in accordance with GAAP) and excluding (non-GAAP): the impact of the change in deferred net revenues and related cost of sales with respect to certain of the company's online-enabled games; expenses related to share-based payments; costs related to restructuring activities; the amortization of intangibles and impairment of intangible assets; and the associated tax benefits.

Outlook - disclaimer

Activision Blizzard's outlook is subject to significant risks and uncertainties including declines in demand for its products, competition, litigation and associated costs, fluctuations in foreign exchange and tax rates, counterparty risks relating to customers, licensees, licensors and manufacturers and risks relating to the ongoing ability of Blizzard Entertainment's licensee, NetEase.com, Inc., to operate World of Warcraft in China on a paying basis without interruption. The company's outlook is also based on assumptions about sell through rates for its products, and the launch timing, success and pricing of its new slate of products. Current macroeconomic conditions increase those risks and uncertainties. As a result of these and other factors, actual results may deviate materially from the outlook presented in this document.



Investor Relations team

Jean-Michel Bonamy Executive Vice President Investor Relations +33.1.71.71.12.04 jean-michel.bonamy@vivendi.com

Paris

42, Avenue de Friedland 75380 Paris cedex 08 / France Phone: +33.1.71.71.32.80 Fax: +33.1.71.71.14.16

Aurélia Cheval IR Director aurelia.cheval@vivendi.com

Agnès De Leersnyder IR Director agnes.de-leersnyder@vivendi.com New York 800 Third Avenue New York, NY 10022 / USA Phone: +1.212.572.1334 Fax: +1.212.572.7112

Eileen McLaughlin V.P. Investor Relations North America <u>eileen.mclaughlin@vivendi.com</u>

For all financial or business information, please refer to our Investor Relations website at: <u>http://www.vivendi.com/ir</u>



Important legal disclaimer

This presentation contains forward-looking statements with respect to Vivendi's financial condition, results of operations, business, strategy, plans, expectations regarding the payment of dividends as well as Vivendi's strategy and plans regarding its current securities class action litigation in the United States. Although Vivendi believes that such forward-looking statements are based on reasonable assumptions, such statements are not guarantees of future performance. Actual results may differ materially from the forward-looking statements as a result of a number of risks and uncertainties, many of which are outside our control, including, but not limited to, the risk that Vivendi will not prevail with respect to any of the arguments upon which it bases its appeals in the above-mentioned class action litigation and the risks described in the documents Vivendi filed with the Autorité des Marchés Financiers (French securities regulator) and which are also available in English on our web site (<u>www.vivendi.com</u>). Investors and security holders may obtain a free copy of documents filed by Vivendi with the Autorité des Marchés Financiers at www.amf-france.org, or directly from Vivendi. The present forward-looking statements are made as of the date of the present presentation and Vivendi disclaims any intention or obligation to provide, update or revise any forward-looking statements, whether as a result of new information, future events or otherwise. The release schedules for both UMG and Activision Blizzard may change.

